



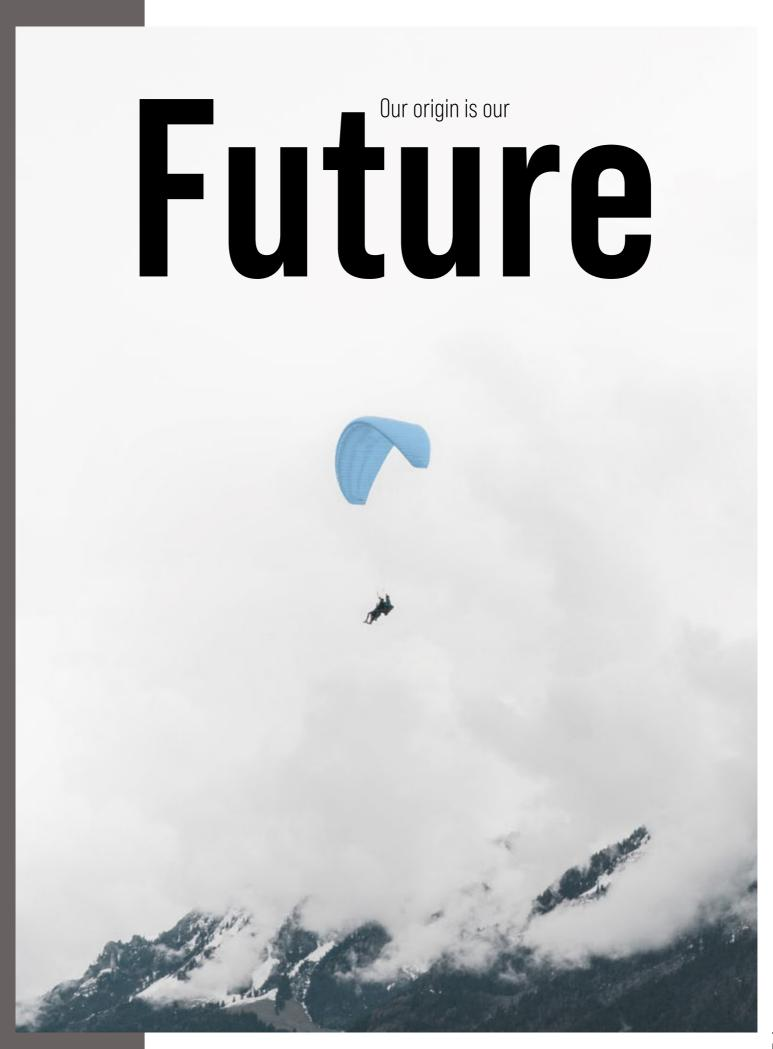
R Wash like a **pro**

Thomas Marder – CEO

Founded in 1845, the Schulthess Group is a world-leader in washing technology based in Switzerland. It stands for innovation in laundry care and offers ground-breaking solutions that aim at simplifying customers' lives. Schulthess develops and produces high-quality machines, equipment and system solutions for private, commercial and industrial customers in Switzerland. Our sales activities in Switzerland and abroad are complemented by professional services. Schulthess products stand out through high functionality, performance, durability, robustness and ease of use. Our unique digital wash-Master payment system supports our apartment block customers in the efficient management of their laundry rooms. At Schulthess, we promote a culture of personal responsibility, continuous improvement, mutual trust and personal development. Our high-performance teams work in the climate of excellence of a world-leading company. The economic and ecological use of resources and the consistent focus on sustainability are our claim and the basis of our strong market position. This enables us to generate added value for our customers.

We at Schulthess are delighted to make washing a wonderful experience for you!

T. M





Schulthess Values

Swiss made 08-09 Design 10-11 Intelligent technology 12-13 Sustainability 14-15 Programmes 16-23



Washing machines for private households Washing 30-33

Dryers for private households

Dryers for private he Drying 40-44



Customer service Professional service 24/7 49-51

Innovations Smart everyday helpers 54-57

Solutions for apartment blocks

Washing 62-65 Drying 66 Room air laundry dryers 69



Payment systems

From digital to small change 72

Technical product information

Private households 76-78 Apartment blocks 79-81



Our values are your advantage

SCHULTHES.

0

Built in Switzerland. Appreciated in every home.

The advantages of our location in the Zurich Oberland are obvious – for us and for you

Since the foundation of our company, «Swiss made» has stood first and foremost for the Swiss quality of our products. It is no coincidence that the robustness and durability of our machines are legendary. But the Swiss location also has other advantages: we can respond flexibly to customer requirements and produce «just in time». This means that we manufacture to order, which guarantees short delivery times. In addition, delivery distances are shorter and therefore more ecological.





Design of details.

Schulthess machines impress from the outside and inside

The clear design language of our machines reflects to the outside world what they have inside: innovative technology in premium quality. The minimalist design with the angular chrome-plated doors is the visual trademark of Schulthess machines. Our Spirit models have been awarded the coveted Red Dot Award for their design. To ensure that appliances fit perfectly into the living space, they are available both in pure white and in elegant colours. We make washing an all-round experience.





Schulthess washing machines and dryers are equipped with innovative technology that simplifies life at the tap of a finger.

Smart control

With our machines you will immediately understand how to operate them. In the clearly arranged control panel, all programmes can be selected quickly and easily with a fingertip and your favourite programmes can be saved as favourites. The large display is particularly easy to read and communicates in several languages.

Silent-motor


The Silent-motor is a real innovation: the clever design makes it practically maintenance-free and it ensures powerful washing. It is also responsible for the outstanding energy efficiency of the machines (up to A) and their extreme durability even at high spin speeds – all this at a minimum noise level.

3D-Washing

The unique 3D washing drum moves the laundry in three dimensions: from top to bottom, from left to right and from front to back. The developers of the Schulthess Spirit focussed especially on the washing drum during development. The carriers that move the textiles in the drum are specially shaped and arranged. Thanks to direct water rinsing, the laundry is wetted faster with the precisely tempered water and detergent and the washing process starts earlier. The very fine drum perforation ensures fast exchange of the water and extremely thorough washing yet gentle care of the laundry.



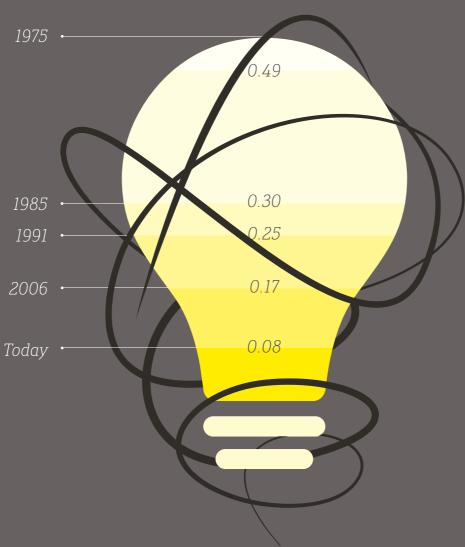
Intelligent engineering. Relaxed everyday life.



High-quality stainless steel is more robust and sustainable

Schulthess washing drums are made of high-quality stainless steel on the outside and inside. In contrast to plastic drums, their advantages are impressive: they are absolutely hygienic and extremely sustainable.

Sustainable cleanliness.




Energy consumption kWh/kg

Impressive: energy and water consumption of Schulthess machines has been reduced by a factor of almost 7 in the last 40 years.

Whereas in 1975 a washing machine still needed 55 litres of water per kilogram of laundry, today it needs 88% less,

namely just 6,8 litres. The cutback in energy consumption is equally astonishing: in 1975, one kilogram of laundry required 0,49 kWh, today it only requires 0,08 kWh. Anyone who chooses a Schulthess therefore washes with the highest level of sustainability.



Your textiles deserve special treatment – so you can enjoy them for a long time. Schulthess' versatile programmes have been tested and optimized for delicates, synthetic, dark or easy-care garments. Depending on the degree of soiling and the amount of washing, the programmes can also be set individually.



Extremely fast. Extremely clean.



Quickwash in 15 minutes

With the Quickwash programme, smaller amounts of laundry are cleaned in 15 minutes at 30 °C. Also ideal for washing new textiles for the first time or freshening up swimwear.

Express from 20 minutes

Up to 4 kg for more heavily soiled laundry.

3D-Powerclean

Impeccably clean laundry – in less than an hour. With this special programme, normally soiled cotton laundry is cleaned in only 57 minutes at either 40 °C or 60 °C. This is ensured by the 3D washing drum, the two powerful heating elements and two thorough rinsing cycles. Clean laundry does not need more time.

cleanJet

cleanJet – sustainable washing, turbocharged. An optimally coordinated programme sequence, consisting of a combination of rotations and programme pauses, ensures that voids are created between the laundry items. The water-detergent mixture is injected into these voids at high speed, exactly where it's needed. The result is a perfect wash effect that is achieved much more quickly and is even more efficient, as the detergent dissolves more rapidly due to cleanJet.

What you love, we gently take care of COULD COUL



Babycare

Special programme for highly demanding baby and children's underwear. Baby rompers, bodysuits, bibs and other heavily soiled textiles are rinsed thoroughly and intensively with the sensitive baby skin in mind.

Supersilent function

The Schulthess Supersilent function makes sure your baby keeps on dreaming. Thanks to special insulation and low-noise drive motors, the machine washes extremely quietly. This has been confirmed in an independent test report by the Swiss Federal Laboratories for Materials Science and Technology.

Child lock

We guarantee 100% operational safety, so you can relax and let the washing machine and dryer do the work without any worries. The built-in child lock prevents children from interfering with the running programme and getting hurt. The double heat protection glass also effectively protects small children's hands from burns.

Programmes to breathe freely

Antibac

Allergy sufferers can finally breathe a sigh of relief thanks to this programme. Mites, pollen, bacteria, fungi and viruses do not stand a chance. This also pleases people with particularly sensitive skin.

Pollenclean

This special programme removes 80 % of pollen from textiles. Air currents separate textiles and pollen, which are collected by a special filter (recommended by aha! Allergy Centre Switzerland).

Petplus

Dogs and cats are fun, but they lose large amounts of hair every day. The Petplus programme of Schulthess dryers reliably removes annoying animal hair from clothes and textiles.

A pro for every situation.

Iron-Finish test winner

Blouses and shirts are gently cooled in the washing drum and at the same time gently stretched in all directions. The result: crease-free textiles directly from the drum. The test institute wfk* confirms: «Iron-Finish is the best programme ...» and «... significantly better than with steam».

Sportswear

Sportsmen and women wash and impregnate their hiking jackets, ski suits, rain jackets or sneakers with the Sportswear range and are thus on the dry side even when it rains.

Homecare

The cleaning of home textiles such as microfibre wipes, bed linen and terry towels, down items and curtains becomes particularly thorough with this programme. In addition, the machine is then cleaned with the Autoclean self- cleaning programme.

Businesswear

Blouses, shirts and suit trousers are often only slightly soiled and require particularly gentle treatment. A programme that saves the walk to the cleaning.

* According to test WL 6491/13 and WL 6491A/13 of the wfk-Institute for Applied Research



Washing machines for private households.

Spirit **540**





540 Moonlight

•••

For each type of textile I develop the right washing programme, so temperature, time, mechanics and detergents harmonize perfectly.

Yangsong Liu – Process Engineer





For trendsetters

Spirit 540 – Moonlight



Equipment

Energy efficiency class A Max. spin speed 1600 rpm Load capacity 1–8 kg 4,3" colour display with touch operation Washing drum made of stainless steel inside and outside LED drum lighting Supersilent function Dirt sensor Load detection and detergent dosing display Aquastop

Programmes*

For highbrows Spirit 540 – Sheer <u>Shine</u>



Equipment

Energy efficiency class A Max. spin speed 1600 rpm Load capacity 1–8 kg 4,3" colour display with touch operation Washing drum made of stainless steel inside and outside LED drum lighting Supersilent function Dirt sensor Load detection and Detergent dosing display Aquastop

Programmes*

For go-getters

Spirit 530 - Great White



Equipment

Energy efficiency class A Max. spin speed 1600 rpm Load capacity 1–8 kg 4,3" colour display with touch operation Washing drum made of stainless steel inside and outside LED drum lighting Dirt sensor Load detection and Detergent dosing display Aquaston

For life hackers

Spirit 520 – Full Gloss



Equipment

Energy efficiency class A Max. spin speed 1500 rpm Load capacity 1–8 kg 4,3" colour display with touch operation Washing drum inside and outside made of stainless steel Aquasafe

* 3D-Powerclean – 15 min. Quickwash 30 °C – Sportswear – Homecare – Businesswear – Antibac – Favorites – Autoclean self-cleaning programme – cleanJet programmes 20–90 °C

For easy-goers

Spirit 510 – Slipper Silk



Equipment

Energy efficiency class C Max. spin speed 1500 rpm Load capacity 1–8 kg 4.3" colour display with touch operation Washing drum made of stainless steel inside and outside Aquasafe

Programmes

Wool Delicates Shirts/Blouses Curtains

For pragmatists Spirit Eco WA 4850 – White Tie



Equipment

Energy efficiency class C Max. spin speed 1400 rpm Load capacity 1–8 kg Fully electronic one-button operation Aquastop

Programmes

Sportswear Allergy Plus Express 15/30 min



Our machines stand out through performance, functionality and design.

Thomas Marder – CEO

A full load of cleverness.

Easy to operate and extremely quiet

Washing machines from Schulthess are full of good ideas. Your laundry is not only washed gently and thoroughly, but also quickly. Intelligent wash programmes, ergonomic, intuitive operation and well thought-out options make your everyday life easier.





Powerful dryer.







Our dryers have the same drying capacity during their entire lifetime and constant low energy consumption.

Head of Laundry Technology

Models

For trendsetters

Spirit 660 – Ever Dry



For highbrows

Spirit 660 – Power Dry



Equipment

Energy efficiency class A++ Load capacity 1–8 kg 4,3" colour display with touch operation LED drum lighting Excellent noise insulation, max. 61 dB(A)

Programmes

Antibac – Drying in a basket – Pollenclean – Mixed laundry – Jeans – Synthetics – Sportswear/ Impregnate – Silk – Down/Pillows – Shirts/ Blouses – Autoclean self-cleaning system

Equipment

Energy efficiency class A++ Load capacity 1–8 kg 4,3" colour display with touch operation LED drum lighting Excellent noise insulation, max. 61 dB(A)

Programmes

Antibac – Drying in a basket – Pollenclean – Mixed laundry – Jeans – Synthetics – Sportswear/ Impregnate – Silk – Down/Pillows – Shirts/Blouses – Autoclean self-cleaning system

For go-getters

Spirit 650 – Great Dry



Equipment

Energy efficiency class A++ Load capacity 1–8 kg 4,3" colour display with touch operation LED drum lighting Excellent noise insulation, max. 61 dB(A)

Programmes

Drying in a basket – Pollenclean – Petplus – Mixed laundry – Jeans – Synthetics – Sportswear/Impregnate – Down/Pillows – Shirts/Blouses – Autoclean self-cleaning system

For life hackers Spirit 620 – Super Dry



Equipment

Energy efficiency class A++ Load capacity 1–8 kg 4,3" colour display with touch operation Excellent noise insulation, max. 62 dB(A)

Programmes

Drying in a basket – Mixed laundry – Jeans – Synthetics – Sportswear – Down/Pillows – Shirts/Blouses – Autoclean self-cleaning system

For easy-goers

Spirit 610 – Perfect Dry



Equipment

Energy efficiency class A++ Load capacity 1–8 kg 4,3" colour display with touch operation Excellent noise insulation, max. 62 dB(A)

Programmes

Mixed laundry Refresh cold (10–90 min.) Timed drying (10–150 min.) Autoclean self-cleaning system

For pragmatists Spirit Eco WT 4860 – Easy Dry



Equipment

Energy efficiency class A++ Load capacity 1–8 kg LED drum lighting

Programmes

Sportswear Shirts/Blouses Express 40 min. Down Autoclean self-cleaning system



Schulthess washes with **cutting-edge technology,** reduces costs in the process and protects the environment.

Michael Winkler - Head of Production

Dryers that make you happy.


Clever, economical and self-cleaning

Spirit dryers are self-cleaning and automatically flush the condensation water accumulated in the heat exchanger after each drying cycle. The dryer relies on a single, machine-integrated combination filter which can be easily cleaned in one go.






Customer Service.



It revolves around



Professional service 24/7

Our customer service is there for you around the clock. In urgent cases we are quickly on site to help you. Trust our dedicated and qualified experts – they will solve your problem in the shortest possible time.

A passion for service comprehensive and intelligent.

Call centre – personal and uncomplicated

Our trained staff will help you in case of malfunctions, advise you personally and arrange service appointments if required. Our call centres are distributed throughout Switzerland according to language regions and are therefore always close to you.

Service organization – fast and high-quality

Since we develop and produce our machines in Switzerland, first-class quality is guaranteed – without any detours. We have easy access to the most important spare parts in our central warehouse in Wolfhausen ZH and ensure fast delivery. Even overnight!

Service technicians – punctual and professional

As the manufacturer of our products we know them best. Our comprehensively trained service technicians solve your problem, 92% of them already in the first working step.

Troubleshooting – prompt and reliable

Our more than 100 service technicians are on duty throughout Switzerland. In the event of malfunctions, they are quickly on the spot and repair them within 24 hours. Incidentally, the telephone service competence of our customer service hotline was voted the test winner in terms of accessibility, cordiality and professionalism of employees as well as active communication (source: Hotline-Test, Contact Management Magazine).

Tailor-made service contracts

Highest reliability and value retention of your machines at fixed, calculable costs.

Comprehensive advice

Our service technicians will advise you on all aspects of our services as well as on ecologically and economically sensible modernizations.

Guaranteed safety

Performance of the electrical safety test in accordance with the VDE (German electrotechnology association) guidelines.

Smart everyday helpers.





CICCUTOR and simply practical

Smart control panel – logical and even easier to operate

You can understand how your machine works at a glance. Thanks to the clearly arranged touch screen, you can find and select the desired programme very quickly. The large 4,3" colour display is particularly easy to read and communicates in 23 languages.*

Front or top operating panel – the choice is yours

Whether you prefer to operate your Schulthess machine from the front or from above – it's up to you. The Spirit 530 washing machine and the Spirit 650 dryer are available with front or top smart control operating panel.

Jumbo door with comfort opening

The doors of our washing machines are particularly safe with double heat protection glass and a reliable child safety lock. The extremely large opening makes filling the drum a pleasant experience and the handleless design gives the machine a modern appearance. You only need a fingertip to open it. Whether to the left or to the right, you decide: the machines are supplied with door hinges on either side.

Detergent drawer

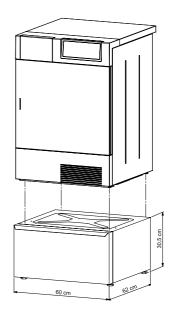
The detergent drawer with spacious compartments for powder and liquid detergents, fabric finishers and impregnating agents can be pulled out and cleaned easily and conveniently with just one movement.

* 23 languages only on topLine machines









2 in 1: machine base and drawer

The stable base allows comfortable and ergonomic loading and unloading of the machine thanks to the pull-out drawer integrated in the base. The drawer offers plenty of space for laundry detergents, care products, and other items.



Save space with stacking kit

Washing machine at the bottom, dryer on top by placing your appliances on top of each other you gain additional living space – or make it possible to have a dryer at all.

Ergonomics also for the stacking kit

The stacking kits with or without pull-out shelf provide a stable connection. The optional pull-out shelf provides a place to conveniently fold fresh laundry at optimum height (Apartment block models only available without pull-out shelf).

Swiss made - since 1845

Schulthess has long been committed to Switzerland as a production location. The machines are developed and produced in Wolfhausen in the Zurich Oberland with a focus on robustness and durability. Every single machine incorporates the latest technologies, top-class production and many years of experience: laundry care that stands out!



Form and function merge into elegant creations.







Ingenious solutions for apartment blocks.

Programmes for clean coexistence.

Reliable, durable and robust

Washing machines and dryers for apartment blocks must cope with particularly high demands because they are used almost around the clock by many different people. Schulthess machines for apartment blocks are the perfect solution: they are hard-wearing, user-friendly, energy-efficient and multilingual.

Large drum volume

Our washing machines for apartment blocks have a particularly large drum and hold 8 or 9 kilos of laundry depending on the model. Even voluminous textiles like pillows or duvets can be washed without any problems. In addition, the capacity reduces the number of wash cycles and saves not only time but also water and electricity. This not only makes tenants and landlords happy, but also the environment.

Short washing times

The express programmes for lightly soiled textiles reduce washing times to an absolute minimum. Whether partially or fully loaded: from 20 °C to 95 °C, laundry is clean within 20 minutes.

Hygiene thanks to self-cleaning

We have developed the Autoclean self-cleaning programme to prevent dirt and pathogens from being passed on from one tenant to another. In just 25 minutes, the programme cleans the washing drum at 70 °C absolutely clean and 100% germ-free.

Suitable for sensitive persons

The supplementary programme Antibac is designed for the needs of allergy sufferers and people with sensitive skin or increased hygiene requirements. It effectively frees textiles from mites, pollen, bacteria, fungi and viruses.

Innovative special programmes

Whether 3D-Powerclean, cleanJet Technology, Mixed laundry, Curtains, Babycare, Sportswear or programmes for wipes or heavily soiled workwear – our washing machines have a variety of clever and practical special programmes that wash textiles individually and gently – at the tap of a finger.

Well rinsed

With the higher water level Water+ programme, an even more thorough rinsing is achieved thus flushing dirt and detergent residues. Especially suitable for garments that come into direct contact with the skin, as well as for textiles for delicate baby skin and allergy sufferers.

Save space with the stacking kit

Half a square meter – that's all the space you need to set up Schulthess washing machines and dryers as a washer-dryer tower. The practical stacking kit combines two machines in a space-saving manner.

Robust and durable machines

Quality and reliability, exclusively highgrade materials and precise processing meet our highest demands. In this way we guarantee exceptional durability and quite operation.

Warm or rainwater option

Our apartment block machines are optionally available with a warm or rainwater connection. By using ecologically produced hot water (solar or heat pump), up to 80 % of electricity can be saved. Instead of valuable drinking water, rainwater collected via the separate connection can be used for washing. This is also lime-free and requires around 20 % less detergent than hard water.

Models

For cleanly tenants

Superforte 740



Equipment

Energy efficiency class B Max. spin speed 1600 rpm Load capacity 1–9 kg 4,3" colour display with touch operation LED drum lighting 23 languages Dirt sensor Load detection and Detergent dosing display 2 heating elements

Programmes*

For relaxed neighbours

Superforte 730



Equipment

Energy efficiency class A Max. spin speed 1600 rpm Load capacity 1–8 kg 4,3" colour display with touch operation LED drum lighting 23 languages Dirt sensor Load detection and Detergent dosing display 2 heating elements

Programmes*

For carefree residents

Superforte 710



Equipment

Energy efficiency class C Max. spin speed 1500 rpm Load capacity 1–8 kg 4,3" colour display with touch operation LED drum lighting 23 languages 1 heating element

Programme

Options: PrePaid – Cash-Card – washMaster payment system – Autoclean self-cleaning programme * 3D-Powerclean cleanJet Technology Sportswear Homecare Businesswear Antibac Options: PrePaid – Cash-Card – washMaster payment system – Autoclean self-cleaning programme

For busy tenants

Superforte 830



Equipment

Energy efficiency class A+ Load capacity 1–8 kg 4,3" colour display with touch operatic LED drum lighting 23 languages Excellent noise insulation, max. 66 dB(A)

Programmes

Mixed laundry Shirts/Blouses Jeans Synthetics Wool-Finish Sportswear Down/Pillow Impregnate Options: PrePaid – Cash-Card – washMaster payment system

For satisfied neighbours

Superforte 810



Equipment

Energy efficiency class A+ Load capacity 1–8 kg 4,3" colour display with touch operation LED drum lighting 23 languages Excellent noise insulation, max. 66 dB(A)

Programmes

Mixed laundry Refresh cold (10–90 min.) Timed drying (10–150 min.) Autoclean self-cleaning system Options: PrePaid – Cash-Card – washMaster payment system

I would straightaway choose a Schulthess again.

Sarah Därendinger – Satisfied customer

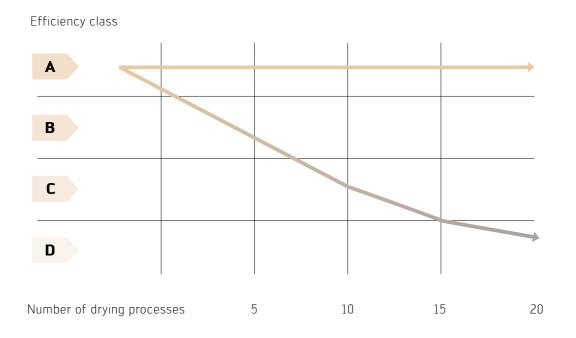
Fresh laundry – home and dry

Minimum cleaning effort

Our dryers operate with low wear and are maintenancefree. With Autoclean, the system is automatically cleaned during and after the drying process, preventing blockages and guaranteeing a perfect, constant drying performance.

Comfortably loaded

To make loading particularly easy, the doors of our units can be opened up to an angle of 180 degrees – to the left or right. The clever drum lighting provides support during loading and unloading.



Schulthess-Spirit Autoclean: the self-cleaning system ensures consistently low energy consumption and perfect drying performance.

Dryer without self-cleaning: the energy efficiency decreases if the condenser is not cleaned.

Room air laundry dryer

Without any heat input or mechanical friction: the practical wall-mounted appliances with powerful heat pump and intelligent humidity sensor blow dry air into the hanging laundry and thus extract moisture from it.

Dehumidification included

The room air laundry dryer removes additional moisture from the cellar and drying rooms and prevents mould and musty odours.

Protects colour and fibre

The machine dries all types of fabrics in a gentle and natural way using an integrated condensation system with compressor and fans. Thanks to the heat pump, our room air laundry dryers have the lowest energy and declaration class A1.

Swiss quality

Our room air laundry dryers are Swiss quality products made exclusively from the best components.

Room air laundry dryer



Room air laundry dryer and Ventus 215: ideal for laundry loads from 15 to 20 kilos



Ventus 211: best suited for a laundry load of 10 kilos



Ventolino: perfect for 6 kilos of laundry

Payment systems for community laundry rooms.







washMaster - the new digital payment system

With washMaster, you have the master plan for cashless payment in the laundry room. This means that the tenants' machine use is simply billed digitally. Card loading via caretaker, time-consuming checking and account assignment of washing services is no longer necessary. An overview of usage is available at the push of a button at a glance.



With card or small change – payment made easy

Operating costs for laundry care in communally used laundry rooms are distributed according to the originator principle – safely, fairly and without complications. Schulthess offers the right payment system for every need and makes laundry room billing transparent.

Cash or charge? Two systems are available:



Unique and transparent PrePaid System

The new Schulthess PrePaid Card is a credit card that can be conveniently loaded by the caretaker using special PC software on the computer or directly at the machine. They are used by means of an RFID chip contactless via radio, which enables reliable data transmission without wear and tear (for example of the magnetic strip). This new system can be integrated into all topLine models on request or retrofitted as a wall-mounted card reader.



Single or twin?

If, for example, you would like to connect a washing machine plus dryer, we recommend the twin card reader (can also be combined with a room air laundry dryer.

And that's how it goes:

- Select programme
- Read programme price on display
- Slide the card into the opening
- Programme costs are debited
- Done



Proven Coin System

Easy to use and reliable in operation, the Schulthess coin-operated machine is still the classic among payment systems. With this, connected machines can be operated with 10-centime to 5-franc pieces and the remaining washing and drying time can be read on the display. Advantages for the caretaker are the easy programming and emptying of the cash cassettes.





Technical product information.

Spirit washing machines for private households

Brand name	Schulthess	Schulthess	Schulthess	Schulthess	Schulthess
Model designation	Spirit 540	Spirit 530	Spirit 520	Spirit 510	Spirit Eco WA 4850
Product number	8540.2C	8530.2C	8520.2	8510.2	4850
	8	8	8	8	8
	washing machine	washing machine	washing machine	washing machine	washing machine
Category / Machine type	Front loader	Front loader	Front loader	Front loader	Front loader
Figure page	30	31	31	32	32
Efficiency and consumption ¹⁾					
Energy efficiency class / Efficiency index A to G / EEI	Α	A	A	С	С
	0,46	0,46	0.46	0.62	0.62
Power consumption in			-,	-1	-,
Off / standby mode / time preset / networked standby mode W	0.16/-/2.6/-	0.16/-/2.6/-	0,16/-/2,6/-	0.16/-/2.6/-	0,1/0,5/1,6/1,5
	42	42	42	47	43
Performance characteristics ¹⁾					
Spinning efficiency class from A to G	A	A	A	B	В
	A 1545/1647/1648	A 1545/1647/1648	A 1545/1647/1648	1500/1500/1500	D 1400/1400/1400
Residual moisture ²⁾ (full / half / quarter load) %		44/44/44	44/44/44	45/45/46	50/50/56
Washing efficiency index	1.04	1.04	1.04	1.04	1.04
	4,80	4,80	4,80	4.00	5,00
Highest temperature in the laundry	4,00	4,00	4,00	4,00	J,00
	36/30/24	36/30/24	36/30/24	42/32/24	44/37/24
	3,36/2,48/2,48	3,36 / 2,48 / 2,48	3,36/2,48/2,48	3.35/2.48/2.48	3.29/2.44/2.13
Automatic switch-off time min		5	5	5	-
Airborne noise emission class in the spin cycle from A to D		A	B	B	A
Airborne noise emission class in the spin cycle dB (A) re 1pW		72	73	73	71
	-	16	13	13	71
Туре					
Under-counter unit	-	-	-	-	-
Floor-mounted unit with worktop	•	•	•	•	•
Floor-mounted unit under worktop	•	•	•	•	•
Door hinge 3)	l/r/w	l/r/w	l/r/w	l/r/w	
Machine dimensions ⁴⁾					
Height cm	85	85	85	85	85
Width cm	60	60	60	60	60
Depth (including wall distance) cm	67	67	67	67	67
Under-counter height cm	85,5	85,5	85,5	85,5	-
Depth with open door (including wall distance) cm	110	110	110	110	110
	0-10	0-10	0-10	0-10	0-10
Empty weight kg	92	90	90	90	73
Electrical connection ⁵⁾					
Voltage V/Hz	400 2N~ / 230 1N~	400 2N~/230 1N~	400 2N~/230 1N~	230 1N~/50	230 1N~/50
Connected loads kW		4,0/2,1/3,5*	4,0/2,1/3,5*	2,3	2,3
	10/10/16*	10/10/16*	10/10/16*	10	10
Water connection		•	•	•	
Pressure hose G¾" m Connectable to cold/hot water	 /Option 	Option	 /Option 	 /Option 	•
	1 – 10	1 – 10	•/option 1 – 10	1-10	•/- 1-10
	1-10	1-10	1-10	1-10	1-10
Safety and customer service					
Country of origin	CH	CH	CH	CH	TR
Name and address of supplier	-		ess Maschinen AG, 8633 V		-
Warranty years	2	2	2	2	2
Equipment					
Washing programmes					
30 °C Wool min	40	40	40	42	-
30 °C Quickwash min	15	15	15	-	-
40 °C Mixed laundry min	59	59	-	-	59
40 °C Cotton min		61	57	64	148
40 °C Cotton Express min		25	25	-	194
60 °C Cotton min	71	71	67	84	198
	57	57	57	-	-
Favourites for your 6 favourite programmes	•	•	-	-	-
Time preset for up to 7 days		•	•	•	•
Load detection / Dirt sensor	•/•	•/•	_/_	_/_	_/_
Silent Motor	•	•	•	•	-
Caustic tank in stainless steel	•	•	•	•	Plastic
LED drum lighting	•	•	-	-	-
Heating elements	2	2	2	1	1
Automatic door opening	•	•	•	•	-
	in the front, Ø 34	in the front, Ø 34	in the front, Ø 34	in the front, Ø 34	in the front, Ø 34
Connection cable m		1,6* with type 12 plug	1,6* with type 12 plug	1,6* with type 12 plug	1,6* with type 12 plug
	1,5	1.5	1.5	1,5	1,5
			1.5	1.5	1.5
	1,5	1.5	1,5	1.5	1,5

Explanations • available - not available

explinations • available - not available
Consumption values were determined according to the valid EN 60456 standard. These values are weighted values for full/half/quarter loads, based on the Eco 40-60 programme.
Dewatering degree 100% means that in 1 kg of laundry (dry weight) 1 kg of water is still bound after spinning. The lower the % value, the less damp the laundry is.
Door hinge 1 = left, r = right, w = changeable. Example I/w corresponds to delivery condition door hinge left, hinge changeable.

Note: table information as of 11/2021, subject to further developments.

4) For under-counter units, niche dimensions. Further dimensions are given in the brochures.
5) Information on switching options is, where applicable, included in the brochures.
6) Values determined in the Eco 40–60 programme at nominal capacity.

*Appliance version «S» with type 23 plug

The standardised product declaration corresponds to the declaration of the Swiss Professional Association for Electrical Appliances in Household and Industry (FEA) in cooperation with consumer organisations. The product declaration is based on the standards of the IEC International Electrotechnical Commission (Technical Commission TC 59).

Attention: Colour may vary due to lighting conditions, screen or print qualities. Inspect the product in a showroom or order relevant material samples from your advisor

Spirit dryer for private households

		-	
Brand names	Schulthess	Schulthess	Schulthess
Model designation	Spirit 660	Spirit 650	Spirit 620
Product number Nominal capacity kr	8660.2 8	8650.2 8	8620.2 8
	o Condensation dryers	Condensation dryers	o Condensation dryers
Category / machine type	with heat pump	with heat pump	with heat pump
Figure page		41	41
	40	41	41
Efficiency and consumption ¹⁾	•		•
Energy efficiency class from A+++ to [A++	A++
Energy consumption per year kWł	•/-	182	214
Dryer with / without auto mode Energy consumption of the standard cotton programme	•/-	•/-	•/-
	1,49 / 0,85	1,49/0,85	1.74/1.02
	0.24/0.24	0,24/0,24	0,12 / 0,12
	5	5	5
Standard programme to which the information on the label	Cotton	Cotton	Cotton
and in the data sheet refers	cabinet dry with arrow	cabinet dry with arrow	cabinet dry with arrow
Performance characteristics Weighted programme duration of			
	115	115	113
Programme duration full / partial load mir		148/89	144/89
Condensation efficiency class ¹⁾ from A to C		B	A
	87	87	90
	87/87	87/87	89/91
Airborne sound emission ²⁾ dB(A) re1pW	61	61	62
Туре			
Under-counter unit	_	-	_
Floor-mounted unit with worktop	•	•	•
Floor-mounted unit for washer-dryer tower	•	•	•
Door hinge 3)	l/r/w	l/r/w	l/r/w
Machine dimensions ⁴⁾			
Height cn	85	85	85
Width cn		60	60
	64	64	64
	85,5	85.5	85,5
Depth with door open (including wall distance) cm		122	122
Adjustable height cn		2	2
	59	59	59
Electrical connection ⁵⁾			
Voltage V/H:	230 1N~/50	230 1N~/50	230 1N~/50
Connected load kW		0.75	0.9
Fuse		10	10
Safety and Customer Service Country of origin	СН	СН	СН
Warranty ⁷⁾ years		2	2
Name and address of the supplier		chulthess Maschinen AG. 8633 Wo	Ifhausen / 7H
	ال	endicitess Maschinerr A0, 0055 WU	
Equipment			
Heat pump condensation system Cotton Cabinet Dry programme duration before drying begins	•	•	•
	102	102	99
Favorites for your 6 favourite programmes	•	•	_
Drying basket	•	-	-
Special programmes	9	9	6
Pollenclean programme	•/with filter	•	-
Mix / Wool-Finish / Express / Terry Cloth / Silk	•/•/•/•/•	•/•/•/-	•/•/•/-/-
Display of the programme time	•	•	•
Display of the loading quantity	•	•	•
Automatic door opening	•	•	•
Filling opening cm	in front, Ø 36/31	in front, Ø 36/31	in front, Ø 36/31
LED drum lighting	•	•	-
	1.65 with plug type 12	1,65 with plug type 12	1.65 with plug type 12
	1,9/Ø10mm	1,9/Ø10mm	1,9/Ø10mm
Condensate drain in container / direct drain with pump	-/•	_/•	-/•
	1	1	1
Exhaust air duct	-	-	-
Exhaust air hose Ø 100 mm n	-	-	-

Explanations • available - not available
1) Values determined according to the valid standard EN 61121. The annual energy consumption is based on 160 drying cycles for the standard cotton programme at full and partial load as well as the consumption of the operating modes with low power consumption
2) For standard cotton programme with full load.
3) Door hinge: I = left, r = right, w = changeable. Example I/w corresponds to delivery condition door hinge left, hinge changeable.
4) The dimensions given are minimum dimensions for the under-counter niche. Further dimensions can be found in the brochures.

Note: table information as of 11/2021, subject to further developments.

Where applicable, information on switching options is included in the brochures.
 4.06 W, if machine is not configured for automatic switch-off (MFH 3.91W)
 Abroad 1 year

The standardised product declaration corresponds to the guidelines issued by the Swiss Professional Association for Electrical Appliances in Household and Industry (FEA). The product declaration is based on the standards of the IEC International Electrotechnical Commission (Technical Commission TC 59).

Spirit dryer for private households

Brand names	Schulthess	Schulthess
Model designation	Spirit 610	Spirit Eco WT 4860
Product number	8610.2	4860
Nominal capacity kg		8
	Condensation dryers	Condensation dryers
Category / machine type	with heat pump	with heat pump
Figure page	42	42
Efficiency and consumption ¹⁾		
Energy efficiency class from A+++ to D		A++
Energy consumption per year kWh		236 •/•
Dryer with / without auto mode Energy consumption of the standard cotton programme	•/-	•/•
	1.74/1.02	1.87/1.14
	0.12/0.12	0.1/0.5
Automatic switch-off time min	5	-
Standard programme to which the information on the label	Cotton	Cotton
and in the data sheet refers	cabinet dry with arrow	cabinet dry with arrow
Performance characteristics		
Weighted programme duration of		
standard cotton programme ¹⁾ min		186
	144/89	211/135
Condensation efficiency class ¹⁾ from A to G		B
	90	84
Average condensation efficiency Full / partial load % Airborne sound emission ²⁾ dB(A) re1pW	89/91 52	84 / 84 65
	02	00
Туре		
Under-counter unit	-	-
Eloor-mounted unit with worktop Floor-mounted unit for washer-dryer tower	•	•
Door hinge 3)	• I/r/w	• r
	1/1/ W	1
Machine dimensions ⁴⁾	05	05
	85 60	85 60
Depth (including wall distance) cm		64
Under-counter height cm		85
Depth with door open (including wall distance) cm		110
Adjustable height cm		1,5
Empty weight kg	59	56
Electrical connection ⁵⁾		
	230 1N~/50	230 1N~/50
Connected load kW	0,9	1,0
Fuse A	10	10
Safety and Customer Service		
Country of origin	СН	PL
Warranty ⁷⁾ years		2
Name and address of the supplier	Schulthess Maschinen	AG, 8633 Wolfhausen / ZH
Equipment		
Heat pump condensation system	•	•
Cotton Cabinet Dry programme duration before drying begins		
	99	187 (1400 rpm)
Favorites for your 6 favourite programmes	-	-
Drying basket	-	-
Special programmes	-	-
Pollenclean programme Mix / Wool-Finish / Express / Terry Cloth / Silk	- •/-/•/-/-	- •/•/•/-/-
Display of the programme time	•/-/•/-/-	•
Display of the loading quantity	•	-
Automatic door opening	•	-
Filling opening cm	in front, Ø 36/31	in front, Ø 36/31
LED drum lighting	-	•
	1.65 with plug type 12	1,45 with plug type 13
	1,9/Ø10mm	2/Ø 10 mm
Condensate drain in container / direct drain with pump	-/•	•/•
Maximum outlet height m	1	
Exhaust air duct		-

Explanations • available - not available
1) Values determined according to the valid standard EN 61121. The annual energy consumption is based on 160 drying cycles for the standard cotton programme at full and partial load as well as the consumption of the operating modes with low power consumption
2) For standard cotton programme with full load.
3) Door hinge: I = left, r = right, w = changeable. Example I/w corresponds to delivery condition door hinge left, hinge changeable.
4) The dimensions given are minimum dimensions for the under-counter niche. Further dimensions can be found in the brochures.

Note: table information as of 11/2021, subject to further developments.

Where applicable, information on switching options is included in the brochures.
 4.06 W, if machine is not configured for automatic switch-off (MFH 3.91W)
 Abroad 1 year

The standardised product declaration corresponds to the guidelines issued by the Swiss Professional Association for Electrical Appliances in Household and Industry (FEA). The product declaration is based on the standards of the IEC International Electrotechnical Commission (Technical Commission TC 59).

Spirit-topLine washing machines for apartment blocks

Brand name		Schulthess	Schulthess	Schulthess
Model designation		Superforte 740	Superforte 730	Superforte 710
Product number		8740.2	8730.2	8710.2
Nominal capacity	kg	9	8	8
		washing machine	washing machine	washing machine
Category / Machine type		Front loader	Front loader	Front loader
Figure	page	64	64	65
Efficiency and consumption ¹⁾				
Energy efficiency class / Efficiency index	A to G / EEI	В	A	C
Energy consumption per operating cycle	kWh	0,54	0,46	0,62
Power consumption in	14/	010/ /202/	0.15 / / 2.50 /	016/ /202/
Off / standby mode / time preset / networked standby mode Water consumption per operating cycle	W	0,16 / - / 3,02 / -	0,16 / - / 2,60 / -	0,16 / - / 3,02 / -
	I	40	42	4/
Performance characteristics ¹⁾				
Spinning efficiency class	from A to G		A	B
Maximum spin speed (full / half / quarter load)	rpm	1539/1599/1618	1545/1647/1648	1500/1500/1500
Residual moisture ²⁾ (full / half / quarter load)	%	44/44/44	44/44/44	45/45/46
Washing efficiency index Rinsing effect	~ // · ~	1,04 4,50	<u>1,04</u> 4.80	1.04
Highest temperature in the laundry (full / half / quarter load)		41/29/22	36/30/24	42/32/24
Programme duration (full / half / quarter load)	h.min	3,35/2,48/2,48	3,36/2,48/2,48	3,35/2,48/2,48
Automatic switch-off time	/	5	5	5
Airborne noise emission class in the spin cycle		B	B	B
Airborne noise emission in the spin cycle	dB (A) re 1pW		76	75
	20 (, , ic thu			· -
Type		_		
Under-counter unit Floor-mounted unit with worktop		•	•	•
Floor-mounted unit under worktop		•		•
Door hinge ³⁾		l/r/w	/r/w	l/r/w
		1/1/ W	1717 W	1717 W
Machine dimensions ⁴⁾			00	00
Height	cm	90	90	90
Width Depth (including well distance)	cm	63 72	63 72	63 72
Depth (including wall distance) Under-counter height	cm cm	90,5	90.5	90.5
Depth with open door (including wall distance)	cm	116	116	116
Adjustable height	mm	0-10	0-10	0-10
Empty weight	ka	102	100	100
	Ng	102	100	100
Electrical connection ⁵⁾	N/ (11	(00.201	(00.201	220.11
Voltage Connected loads	V/Hz kW	400 2N~/230 1N~ 4.8/2.5	400 2N~ / 230 1N~ 4,4 / 2,1	230 1N~ 2,3
Protection		4,072,5	4,4/2,1 10/10	2,5 10
	A	10710	10710	10
Water connection				
Pressure hose G%"	m		•	•
Connectable to cold/hot water	har	•/Option	•/Option	•/Option
Water pressure	bar	1-10	1-10	1-10
Safety and customer service				
Country of origin		СН	CH	CH
Name and address of supplier			Schulthess Maschinen AG, 8633 V	
Warranty	years	2	2	2
Equipment				
Washing programmes				
30 °C Wool	min	39	40	42
30 °C Quickwash	min	15	15	15
40 °C Mixed laundry	min	58	59	59
40 °C Cotton	min	61	61	61
40 °C Cotton Express	min	24	25	25
60 °C Cotton 40 °C / 60 °C Cotton Powerclean	min min	69 56/54	71 57	71 57
Favourites for your 6 favourite programmes	111111	-	-	-
Time preset	for up to 7 days	•	•	•
Load detection / Dirt sensor		-/-	-/-	-/-
Silent Motor		•	•	•
Caustic tank in stainless steel		•	•	•
LED drum lighting		•	•	•
Heating elements		2	2	1
Automatic door opening		•	•	•
Filling opening	cm	in the front, Ø 34	in the front, Ø 34	in the front, Ø 34
Connection cable	m	1,6	1,6	1.6
Inlet hose with fine filter		1,5	1,5	1.5
Drain hose with bend	m	1,5	1,5	1,5
Laundry bags (for plastic toys, lingerie etc.)		-	-	-

Explanations • available - not available
Consumption values were determined according to the valid EN 60456 standard. These values are weighted values for full/half/quarter loads, based on the Eco 40-60 programme.
Dewatering degree 100% means that in 1 kg of laundry (dry weight) 1 kg of water is still bound after spinning. The lower the % value, the less damp the laundry is.
Door hinge I = left, r = right, w = changeable. Example I/w corresponds to delivery condition door hinge left, hinge changeable.

For under-counter units, niche dimensions. Further dimensions are given in the brochures.
 Information on switching options is, where applicable, included in the brochures.
 Values determined in the Eco 40–60 programme at nominal capacity.

The standardised product declaration corresponds to the declaration of the Swiss Professional Association for Electrical Appliances in Household and Industry (FEA) in cooperation with consumer organisations. The product declaration is based on the standards of the IEC International Electrotechnical Commission (Technical Commission TC 59).

Note: table information as of 11/2021, subject to further developments.

Spirit topLine dryer for apartment blocks

Prand name		Schulthess	Schulthess
Brand name Model designation		Superforte 830	Superforte 810
Product number		8830.2	8810.2
Nominal capacity	kg		8
	g_	Condensation dryer	Condensation dryer
Category / machine type		with heat pump	with heat pump
Figure	page	66	66
Efficiency and consumption ¹⁾			
	A+++ to D	A+	A+
Energy consumption per year	kWh	249	249
Dryer with / without auto mode		•/-	•/-
Energy consumption of standard cotton			
programme, full / partial load		2,09/1,12	2,09 / 1,12
Power consumption in off /left on mode 6)	W	0,33/0,33	0,33 / 0,33
Automatic switch-off time	min	5	5
Standard programme to which the information		Cotton	Cotton
on the label and in the data sheet refers		wardrobe dry with arrow	wardrobe dry with arrow
Performance characteristics			
Weighted programme duration of		00	25
the standard cotton programme ¹⁾	min	86	86
Programme duration full / partial load	min	113/66	113/66
Condensation efficiency class ¹⁾ Weighted condensation efficiency ¹⁾	from A to G %		B 87
Average condensation efficiency Full / partial load	%	87/87	87 87 87
		66	66
	P(M) Istha	00	00
Туре			
Under-counter unit		•	•
Floor-mounted unit with worktop		•	•
Floor-mounted unit for washer-dryer tower Door hinge 3)		• I/r/w	• /r/w
<u>v</u>		1/1/ W	1/1/ W
Machine dimensions ⁴⁾		00	00
Height	cm cm		90 63
Width Depth (including wall distance)	cm	84	84
Under-counter height	cm	90.5	90.5
Depth with door open (including wall distance)	cm	146	146
Adjustable height	cm	2	2
Empty weight	kg	88	88
Electrical connection ⁵⁾			
Voltage	V / Hz	400 2N~	400 2N~
Connected load	kW		3,4
Fuse		10	10
Safety and customer service			
Country of origin		СН	СН
Warranty ⁷⁾	years	2	2
Name and address of the supplier	/==:=		AG, 8633 Wolfhausen / ZH
Equipment			
Heat pump condensation system		•	•
Cabinet Cotton Dry programme duration before starting			
drying Spun at 1600 rpm (44% residual moisture)	min	74	74
Favorites for your 6 favourite programmes		-	-
Drying basket		_	-
Special programmes		9	-
Pollenclean programme with pollen filter		-	-
Mix / Wool-Finish / Express / Terry Cloth / Silk		•/•/•/-	•/-/•/-/-
Display of the programme time		•	•
Display of the loading quantity		-	-
Automatic door opening		•	•
Filling opening	cm	front, Ø 36/31	front, Ø 36/31 •
LED drum lighting Connection cable	~	• 1.65	•
Drain hose		1,05 1,9/Ø 10mm	1,65 1,9/Ø10mm
Condensate drain in tank / direct drain with pump		-/•	-/•
Maximum outlet height	m		1
Exhaust air duct		-	-
Exhaust air hose Ø 100 mm	m		-

 Explanations
 • available
 - not available

 1)
 Values determined according to the valid standard EN 61121. The annual energy consumption is based on 160 drying cycles for the standard cotton programme at full and partial load as well as the consumption of the operating modes with low power consumption.

 2)
 For the standard cotton programme with full load.

 3)
 Door hings: = l= left, r = right, w = changeable. Example I/w corresponds to delivery condition door hinge left, hinge changeable

4) The dimensions given are minimum dimensions for the niche under-counter unit. Further dimensions can be found in the brochures.

Note: table information as of 11/2021, subject to further developments.

Information on switching options is, where applicable, included in the brochures.
 4.06 W, if machine is not configured for automatic switch-off (MFH 3.91W)
 Abroad 1 year

The standardised product declaration corresponds to the declaration of the Swiss Professional Association for Electrical Appliances in Household and Industry (FEA) in cooperation with consumer organisations. The product declaration is based on the standards of the IEC International Electrotechnical Commission (Technical Commission TC 59).

Product declaration for room air laundry dryers

Energy declaration			Ventolino	Ventus 207	Ventus 211	Ventus 215	Ventus 22
Energy efficiency class ¹⁾			A1	A1	A1	A1	A1
est conditions							
aundry test according to SN/EN	61121	kg	6	7,5	10	15	20
Drying room with 20 °C room temp	perature, drying room size minimum (height 2.3 m)	m²	8,3	8,3	8,3	15,8	15,8
Sound pressure level in the room r							
from the rear wall of the unit		dB(A)	60	63	62	65	65
Laundry drying capacity ¹⁾							
Energy consumption at	60% residual moisture	kWh/kg	0.27	0.27	0.30	0.30	0.29
Drying capacity at	60% residual moisture	kg/h		1.70	2.52	2,93	3.89
brying capacity at	drying time	h:min		4:15	4.18	5:05	5.09
_		11.111011	4.15	4.15	4.10	5.05	5.05
Гуре		_					
Machine for wall mounting			-	•	•	•	•
Mobile version			•	option	option	option	option
Material housing			metall	metall	metall	metall	metall
Place of assembly			Switzerland	Switzerland	Switzerland	Switzerland	Switzerland
Swiss engineering			•	•	•	•	•
Swiss made			•	•	•	•	•
Country of origin			Switzerland	Switzerland	Switzerland	Switzerland	Switzerland
Dimensions							
Height		cm	33	55	74	74	74
Width		cm		57	44	44	44
Depth including wall distance		cm	40	29	47	47	47
Weight							
Unit unpacked / packing		ka	27/2	35/2	40/2	44/2	49/2
iv		Ng	2//2	5572	4072	44/2	4572
Control system for drying		_					
Automatic through humidity, temperature and time dependent control			•	•	•	•	•
Automatic switch-off programme	with stand-by mode during 2 hours ²⁾	_	•	•	•	•	•
Drying programmes							
Laundry drying programmes	(quantity	2	2	2	2	2
Programme 1: individually adjustab	le degree of drying, room drying programme		•	•	•	•	•
Programme 2: with automatic limit	switching «End off» ²⁾		•	•	•	•	•
Power supply and condensatio	n drain						
Electrical connection	Voltage	V	230~1N PE				
	Power consumption with additional heating	kW		-	-	-	-
	Power consumption during normal operation ³⁾	kW		0.46	0.68	0.79	1.14
	Fuse protection	AT		10	10	10	10
Condensation water drain	Condensation water tank		option	option	option	option	option
	Hose connection for drain in sewage system		•	•	•	•	•
Safety			022	D/104	D/104	D/104	D/104
Refrigerant type			R32	R410A	R410A	R410A	R410A
complies with the safety of electri	cal machines (EN 60 335-2-43) / CE		•/•	•/•	•/•	•/•	•/•
Warranty							-
Warranty Warranty		years	2	2	2	2	2

by Schulthess Maschinen AG

Explanations • available - not available
1) Values determined in accordance with the guidelines of project no. 25464 (Electricity research programme of the Swiss Federal Office of Energy) on the energy-technical test procedure for room air laundry dryers. Measurements by Lucerne University of Applied Sciences and Arts, Engineering & Architecture (Horv/Lucerne) or VRWT (Association for the Promotion of Room Air Dyrers).
2) After a certain period of standstill, the unit will shut down for good, even if a certain amount of room humidity returns to the room later.
3) Average power consumption without additional heating as in the energy consumption test.

Note: table information as of 11/2021, subject to further developments.

24-hour hotline Customer service 0844 888 222

Sales advice
0844 880 880

Headquarters and Production

Schulthess Maschinen AG 8633 Wolfhausen ZH, Landstrasse 37 Phone +41 55 253 51 11

Customer service centres with showrooms

3063 Ittigen-Bern, Ey 5 Phone +41 31 335 05 70

1025 St-Sulpice, Ch. de la Venoge 7 Phone +41 21 620 00 40

6814 Lamone, Via Industria 1 Phone +41 91 612 24 50

Customer service branches

6004 Lucerne, St.-Karli-Strasse 76 7310 Bad Ragaz, Elestastrasse 16

Austria

Schulthess Maschinen GmbH A-1130 Vienna, Hetzendorferstrasse 191 Phone +43 1 803 98 00